

Volatility is back in bond markets – our approach to navigating choppy markets

Author: Andrew Jackson, Head of Fixed Income, Michael Schmid, Head of Swiss Fixed Income

The decade-long, post-GFC regime of ultra-low yields came to an abrupt end in 2022 as central banks raised rates to tackle persistent inflation. An elevated risk of recession, continued interest rate hikes, geopolitical tensions, and energy shortages are just some of the factors complicating the financial and economic situation. Against this complex and divergent backdrop, we are cautiously optimistic, preferring to stick with so-called boring investments: investment-grade instead of high-yield, and shorter rather than longer durations on fixed income.

After years of very low – even negative – fixed-income yields, the tide finally turned in 2022 with a rise in global interest rates. Rising inflation brought about by soaring energy prices, supply chain issues, and a tight labor market led central banks to pursue a series of rapid interest rate hikes amid slower growth, falling risk asset prices, and even greater geopolitical uncertainties.

Since the end of summer, some of the concerns that central banks and investors have been grappling with have eased; headline inflation has fallen from peak levels, China has abandoned its zero-COVID policy, and a mild winter in the northern hemisphere has calmed fears of energy shortages in Europe. In addition, growth has proven to be the surprising upside in several major economies. Investors have taken notice of this, becoming more sanguine about the global economic outlook.

Once again, the start-of-the-year rally was a tide that lifted all boats, with last year's most battered sectors proving to be the best performers so far in 2023. The narrative of a shallow recession has given way to a new hope: that 2023 will be the year when central banks can successfully declare victory on inflation and deliver a "soft landing" for the global economy. We are skeptical about this newfound optimism and would proceed with caution from here until the skies become clearer. Therefore, against this backdrop, we would favor low-risk, fixed-income investments.

The case for bulls and bears

Optimists will find plenty of reasons to be bullish, with recent data proving better than expected. For example:

- The labor market remains tight in many countries, especially in the US.
- Higher-frequency growth proxies like the ISM Manufacturing and Services indices have been trending up since the beginning of the year, suggesting the economy can cope with these higher interest rates.
- Long-term inflation expectations remain well anchored resulting in flatter yield curves with the long end often inverted for European and US bonds.
- China's re-opening comes at a crucial time and will help to ease supply chain pressures and increase global trade again.

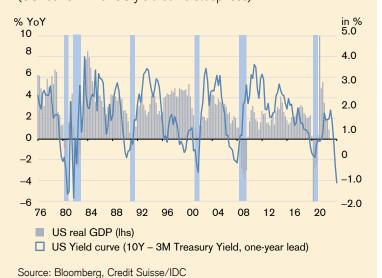
However, we see reasons for a more bearish case:

- Historically, the Fed has never managed a soft landing when inflation has been above its 2% target at the start of the hiking cycle.
- The effects from the growth-constricting interest rate hikes may still come with a lag since financial conditions are difficult to observe in real time.
- Tight labor markets amid a cost-of-living crisis increase the global risk of a wage-price spiral. Central banks have prepared markets for more interest rate hikes to come in what could be a nasty surprise for investors who have dismissed rate hikes beyond 2023.

Value is in investment-grade, not high-yield bonds

Given where we stand in the tightening cycle, we think that there is a compelling case for fixed income as an asset class in 2023. Nonetheless, investors need to be selective. As we have stated above, while there may be good arguments on both sides, it is our view that the risks are tilted toward the downside.

US yield curve inversion typically followed by a recession (US real GDP vs. US yield curve steepness)



Firstly, it is hard to dismiss evidence from historical correlations. The US yield curve has inverted before each of the six recessions since the 1980s, with an average lead time of about 18

Last data point: 14.04.2023

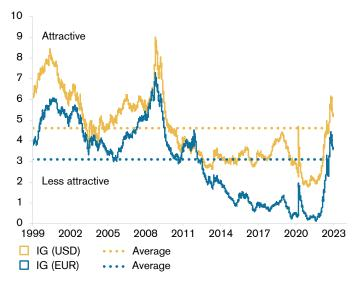
months.

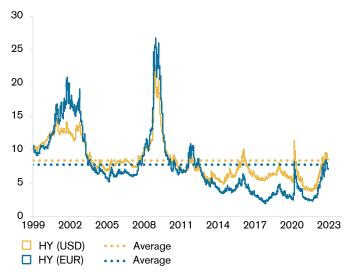
Secondly, risky assets are likely to feel pressure at the short end from higher rates. By distributing higher lending costs and short-term rates such as SOFR (Secured Overnight Funding Rate), leveraged financing becomes less compelling and high valuation multiples become harder to justify. The hunt for yield led many investors who are used to the previous decade's goldilocks years to become increasingly addicted to credit risk. When it comes to investment-grade debt, we believe that the risk of losing capital due to corporate defaults is tolerable for most investors, with Moody's reporting an average default rate of 0.14% p.a.

However, the default rate rises significantly if one includes high-yield debt (1.6% p.a.). Even though credit spreads rose across the board last year, we would argue that high-yield spreads are now at the tight end of valuations should we enter into a recession later this year. As the chart below shows, yields (in %) for investment-grade and high-yield bonds in both EUR and USD suggest that high-yield debt trades just at or slightly below the long-term average yield level.

Investment-grade debt currently valued attractively over high-yield

(All-in yields [%] for IG and HY in both EUR and USD markets)





Source: Deutsche Bank, Bloomberg Finance LP

Currently, long-term government debt is yielding less than short-term rates due to inverted yield curves. Both the higher volatility and lower carry of long-duration bonds diminish their attractiveness, at least in the near term. Another factor that will come into play later this year is quantitative tightening (QT). The Fed has already started to reduce the volume of debt kept on its balance sheet, while the European Central Bank (ECB) will start to do this in March 2023. Asset allocation shifts in favor of fixed income, to a large extent, will have to make up for the lack of a marginal buyer – a role that central banks took on during the last decade. We would therefore look for opportunities in short and intermediate maturities in the corporate bond market as it offers a combination of low interest rate risk and decent carry in all but the most bullish of our main scenarios.

Most scenarios favor focusing on shorter durations

Scenario 1: Global recession. Risky assets to underperform, corporate bonds vulnerable due to rising credit spreads. Long duration, high-credit bonds to outperform.

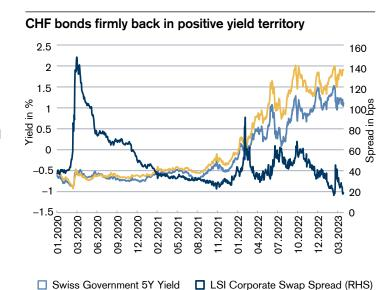
Scenario 2: Return of inflation. Risky assets and long-duration bonds to underperform as central banks need to raise rates until they become more restrictive.

Scenario 3: Persistent core inflation. Central banks cannot afford to cut rates as continuing high inflation threatens to eat into savings and may create second-round effects. Long-duration bonds to underperform.

Scenario 4: Soft landing. Inflation falls to or below the central bank target of 2%. Growth remains positive. Central banks can afford to cut rates; bonds rally and risky assets rally.

Investment idea: CHF fixed income

An asset class that would pretty much tick all the boxes for us at the beginning of 2023 is CHF fixed income. Thanks to a positively sloped yield curve, a strong currency and a defensive market structure dominated by high-quality issuers, investors can lock in attractive yields while benefiting from low sovereign and credit risks. Swiss government bonds and Pfandbriefe [mortgage bonds] are both rated AAA and make up about 45% of the market. Unlike in the euro zone, which surrounds Switzerland, inflation is much closer to the central bank's target with the latest figures for December 2022 putting it at 2.8% year-over-year and the CPI core at 2.0%. Interestingly, the yield curve does not also suggest that the domestic economy will fall into recession this year because the Swiss National Bank (SNB) may not need to hike its policy rate much higher than the current level. Switzerland as an export-oriented, small, open economy stands to benefit from the reopening of global trade and supply chains. However, investors looking for positive real yields will have to wait a little longer as current yield levels are lower than nominal inflation growth. Nevertheless, while yields have been very low or even negative since 2015, as the chart below shows they are now firmly back in positive territory. The market currently yields about 2% and has an average modified duration of 7 – an attractive opportunity for many investors. There is a bonus for foreign investors who can invest in CHF-denominated bonds. A currency-hedged CHF bond portfolio would yield about 5.9% in USD today.



Source: Credit Suisse

CHF SARON 5Y Yield

Source: Credit Suisse, unless otherwise specified.

Unless noted otherwise, all illustrations in this document were produced by Credit Suisse Group AG and/or its affiliates with the greatest of care and to the best of its knowledge and belief.

This material constitutes marketing material of Credit Suisse Group AG and/or its affiliates (hereafter "CS"). This material does not constitute or form part of an offer or invitation to issue or sell, or of a solicitation of an offer to subscribe or buy, any securities or other financial instruments, or enter into any other financial transaction, nor does it constitute an inducement or incitement to participate in any product, offering or investment. This marketing material is not a contractually binding document or an information document required by any legislative provision. Nothing in this material constitutes investment research or investment advice and may not be relied upon. It is not tailored to your individual circumstances, or otherwise constitutes a personal recommendation, and is not sufficient to take an investment decision. The information and views expressed herein are those of CS at the time of writing and are subject to change at any time without notice. They are derived from sources believed to be reliable. CS provides no guarantee with regard to the content and completeness of the information and where legally possible does not accept any liability for losses that might arise from making use of the information. If nothing is indicated to the contrary, all figures are unaudited. The information provided herein is for the exclusive use of the recipient. The information provided in this material may change after the date of this material without notice and CS has no obligation to update the information. This material may contain information that is licensed and/or protected under intellectual property rights of the licensors and property right holders. Nothing in this material shall be construed to impose any liability on the licensors or property right holders. Unauthorised copying of the information of the licensors or property right holders is strictly prohibited. This material may not be forwarded or distributed to any other person and may not be reproduced. Any forwarding, distribution or reproduction is unauthorized and may result in a violation of the U.S. Securities Act of 1933, as amended (the "Securities Act"). In addition, there may be conflicts of interest with regards to the investment. In connection with the provision of services, Credit Suisse AG and/or its affiliates may pay third parties or receive from third parties, as part of their fee or otherwise, a one-time or recurring fee (e.g., issuing commissions, placement commissions or trailer fees). Prospective investors should independently and carefully assess (with their tax, legal and financial advisers) the specific risks described in available materials, and applicable legal, regulatory, credit, tax and accounting consequences prior to making any investment decision. Copyright © 2023 CREDIT SUISSE GROUP AG and/or its affiliates. All rights reserved.

Management Company (Fondsleitung): Credit Suisse Funds AG¹, Uetlibergstrasse 231, CH-8070 Zurich I Custodian, Distributor: Credit Suisse (Switzerland) Ltd., Paradeplatz 8, CH-8001 Zurich I Distributor: Credit Suisse Asset Management (Switzerland) Ltd., Kalandergasse 4, CH-8045 Zurich I Language versions available: German, English, French, and/or Italian I Supervisor (Entity of Registration): Swiss Financial Market Supervisory Authority (FINMA)

¹ Legal entity, from which the full offering documentation, the key investor information document (KIID), the fund rules, as well as the annual and bi-annual reports, if any, may be obtained free of charge.